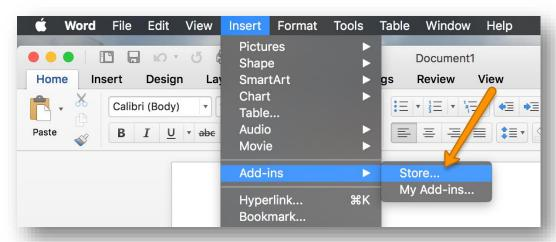
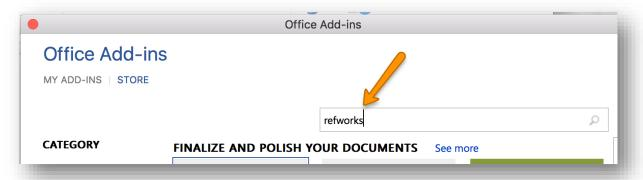
Installing RefWorks Citation Manger for Office 2016 - Mac

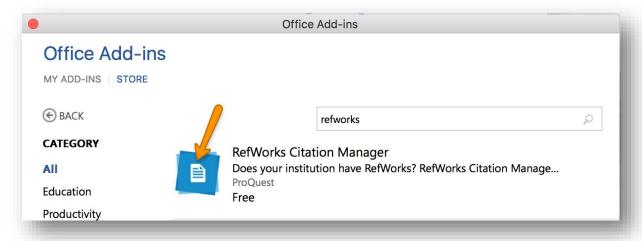
1. With MS Word open access the Insert > Add-ins > Store...



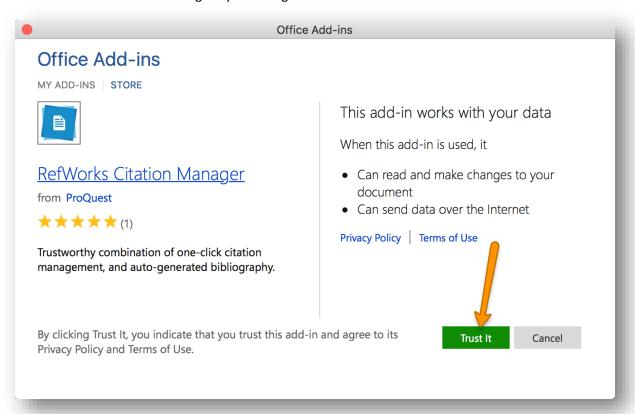
2. Enter 'refworks' into the Search in the Office Store



3. Select the RefWorks Citation Manager icon from the list of results



4. Add the RefWorks Citation Manager by selecting the **Trust It** button



5. Select Log in after you enter your RefWorks login and password to access your account contents

